The Signature Coffection





Dunlopillo Signature Collection mattresses and bases are guaranteed for ten years^{*}

All claims under the guarantee should be made through the retailer where the bed was purchased.

 \ast If you have purchased an adjustable model the remote control handset is guaranteed for two years.

www.dunlopillo.co.uk

Dunlopillo[®], Station Mills, Wellington, Somerset, TA21 8NN

Registered in England No. 12764298

Dunlopillo not to be copied without permission. All information correct at time of going to print. Dunlopillo reserves the right to alter specifications without prior notice.

Colours in this brochure are as accurate as the printing process will allow.

Signature Collection November 2022

The Signature Coffection

Imagine...

A world where the quality of our sleep directly influences the quality of our lives, where our waking days are full of boundless energy and our daily lives are a symbiotic and harmonious reflection of night and day...

A perfect sanctuary, a place to relax, rest and unwind. A haven of comfort, where the tranquillity of peaceful solitude is a frequent and welcome destination in the complex journey that is our daily lives...

A world where the humble meticulous artisan embraces innovation in a pure belief that the physical and poetic dimension of design can sculpt our well-being on an intellectual and physical plane...

Our secret...

This world has existed since 1929.

MADE IN THE UNITED KINGDOM







The natural way to sleep

We use only pure latex... pure and simple

Natural latex is a wonderful material derived from the sap of rubber trees (Hevea Brasiliensis) grown in managed sustainable plantations around the world.

Every drop counts

A rubber tree only produces 27ml of latex daily. Perfecting comfort takes time... in fact it takes one tree over 500 days to create enough latex for a single mattress.

Environmentally friendly

Latex is one of the most eco-friendly mattress fillings. Latex rubber trees purify over 90 million tons of carbon dioxide a year. All of our natural latex is sourced from sustainably managed plantations.

Health and wellbeing

Natural latex has anti-allergenic, anti-bacterial and anti-microbial properties. The unique Dunlop manufacturing process ensures that all these characteristics are embodied in our innovative Dunlopillo mattresses.

Quiet, durable and ventilated

Dunlopillo latex is resilient, responsive and completely noise free, helping to provide a revitalising, undisturbed and natural sleep. The unique open cell structure of Dunlopillo latex enables all of our mattresses to be self ventilating for the whole of their life.

Dunlopillo sleep science

7 Comfort zones

Softer comfort zones cushion your shoulders, hips and heels, whilst firmer support zones provide perfect balance to allow your spine to be correctly aligned in which ever position you sleep in.

Breathable

Dunlopillo latex's open cell structure is made up of millions of interconnecting microscopic air bubbles, which not only ensures a very supportive mattress, but also promotes constant air circulation. Natural movement during the night helps ventilate the mattress and keeps the bed at a constant and comfortable temperature.

Pressure relieving

Through its unrivalled elasticity, our latex provides instant pressure relief and encourages a healthy blood supply to your muscles so you awake feeling refreshed and revitalised.

Durable

Dunlopillo latex mattresses are designed to deliver long lasting performance by utilising their natural resilience to hold their shape and remain durable for years to come.

Health and wellbeing

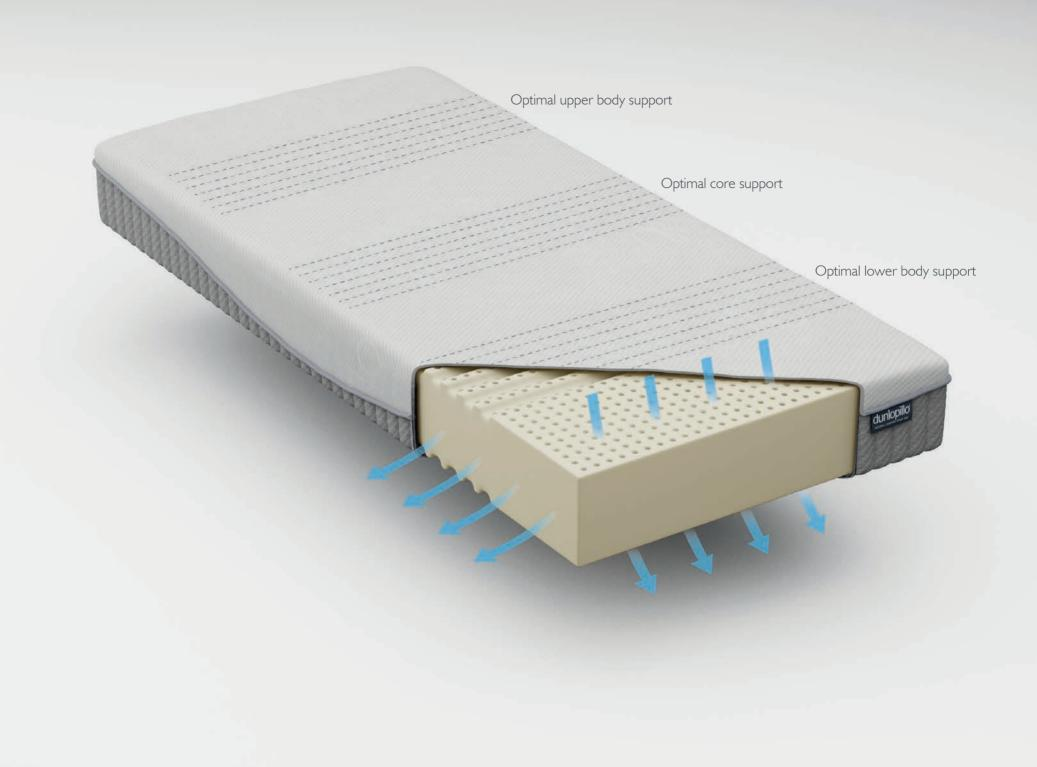
Natural latex has anti-allergenic, anti-bacterial and anti-microbial properties.

Maintenance free

Designed to make life easier, Dunlopillo mattresses are completely maintenance free. Once on your base the mattress doesn't need to be moved again - no need to rotate or flip.

Progressive comfort

Dunlopillo latex instantly responds and adapts to individual profiles and movements and encourages deeper and more restful sleep.



Orchid

The Orchid mattress marries the Dunlopillo blueprint for firm comfort with an extra deep comfort core. The result is a fusion of intelligent design that characterises sublime comfort, subtle support and the very best in sleep innovation.

Featuring a 180 x 200cm Orchid mattress on a firm edge pocket 2 drawer divan base The base and Lorton headboard shown in Duck Egg.





Millennium

Personifying the very essence of comfort, the Millennium mattress embraces the comfort values that the Dunlopillo brand was founded upon in 1929. The extra deep comfort core coalesces all of Dunlopillo's design and technical expertise into the ultimate instrument to aid a perfect night's sleep.

Featuring a 180cm x 200cm Millennium mattress on an adjustable electric 2 drawer base. The base and Santon headboard shown in Storm.





Royal Sovereign

A timeless classic with a renowned reputation for comfort, the Royal Sovereign has been cleverly innovated to deliver a seamless sleep experience. The expertly engineered mattress surface contours the body, whilst the deeper comfort core delivers holistic levels of inspired luxury.

Featuring a 180cm x 200cm Royal Sovereign mattress on a firm edge 2 drawer base The base and Honour headboard shown in Slate.





Firmrest

Over 80 years of design, research and development have culminated in the perfect design blueprint for engineering firm supportive comfort. The Firmrest mattress epitomises this quest and is unapologetically the firmest mattress in the Dunlopillo spectrum of comfort.

Featuring a 180cm x 200cm Firmrest mattress on an ottoman base The base and Noble headboard shown in Midnight.





Diamond

With its stylish aesthetic and contemporary depth, the Diamond mattress has been developed to optimise ergonomic support within a specifically designed Dunlopillo latex interior. This multi-density comfort core is arranged in seven targeted support zones that deliver a pioneering sleep experience.

Featuring a 180cm x 200cm Diamond mattress on a firm edge pocket base. The base and Lindal headboard shown in Cousteau.





Mattresses

Time costs nothing, but spending time choosing the right mattress is an investment in your health, happiness and well-being. A good night's sleep depends on a number of factors, but selecting the right mattress is the foundation to a restful and relaxing sleep – night or day.

The Signature Collection of mattresses represents Dunlopillo's blueprint for absolute comfort. Each one of our 10 mattresses offers a truly unique environment to rest, relax and unwind. Each mattress has been designed to provide excellent postural support, whilst delivering a level of unique luxury that is unparalleled.

Our advice...please take your time to choose your perfect Dunlopillo mattress.

Choosing the right mattress

It is very important to consider the support your body needs...a neutral position is essential, one in which your spine has correct natural curvature and your head, shoulders, waist and legs are in proper alignment.

A bed that is too soft or too firm will cause your body core to fall out of neutral alignment leading to persistent discomfort and restless sleep patterns.







Sumptuous deep mattresses 24cm

The Orchid and Millennium mattresses feature the deepest of 100% pure Dunlopillo latex mattress cores. You can truly feel that touch extra depth delivers a substantial and sumptuous difference for unsurpassable sleeping comfort.



Orchid

- Firm support
- 24cm 100% pure Dunlopillo latex
- 7 Comfort zones
- Soft touch cover with Actipro[™] technology

Deep mattresses 18cm

The Firmrest and Diamond mattresses feature the deep 100% pure Dunlopillo latex mattress cores at 18cm they are the introductory mattresses in the Signature Collection delivering a harmony of comfort and support for a revitalising sleep.



Firmrest

- Firm support
- 18cm 100% pure Dunlopillo latex
- 7 Comfort zones
- Soft touch cover with Actipro[™] technology



Diamond

Millennium

• 24cm 100% pure Dunlopillo latex

• Soft touch cover with Actipro[™] technology

• Medium support

• 7 Comfort zones

- Medium support
- 18cm 100% pure Dunlopillo latex
- 7 Comfort zones
- Soft touch cover with Actipro[™] technology

Luxury deep mattresses 21 cm

The Royal Sovereign mattress features our luxury deep 100% pure Dunlopillo latex mattress cores at 21cm deep they are all encompassing. Luxuriate in unparalleled breathability, adaptability and support for a relaxing sleep.



Royal Sovereign

- Medium support
- 21 cm 100% pure Dunlopillo latex
- 7 Comfort zones
- Soft touch cover with Actipro[™] technology



Clean and fresh

Actipro[™] technology is used in our mattress fabric to provide natural protection against allergens, dust mites and odours which helps to maintain a clean, fresh and healthy sleep environment.

duniopillo[®] plus

Innovative cooling technology mattress cover

A technology fabric upgrade option that enhances even further the excellent cooling and ventilated sleeping surface provided by Dunlopillo latex. The highly conductive properties of this clever fabric maintains the sleeping surface temperature at 1°C below body temperature to provide a cooler and more relaxing sleeping environment.

Sumptuous deep mattresses 24cm

The Orchid Plus and Millennium Plus mattresses feature the deepest of 100% pure Dunlopillo latex mattress cores. You can truly feel that touch extra depth delivers a substantial and sumptuous difference for unsurpassable sleeping comfort.



Orchid Plus

- Firm support
- 24cm 100% pure Dunlopillo latex
- 7 Comfort zones
- Dunlopillo Plus cover with innovative cooling technology



Millennium Plus

- Medium support
- 24cm 100% pure Dunlopillo latex
- 7 Comfort zones
- Dunlopillo Plus cover with innovative cooling technology

Luxury deep mattresses 21cm

The Royal Sovereign Plus mattress features our luxury deep 100% pure Dunlopillo latex mattress cores at 21 cm deep they are all encompassing. Luxuriate in unparalleled breathability, adaptability and support for a relaxing sleep.



Royal Sovereign Plus

- Medium support
- 21 cm 100% pure Dunlopillo latex
- 7 Comfort zones
- Dunlopillo Plus cover with innovative cooling technology

Deep mattresses 18cm

The Firmrest Plus and Diamond Plus mattresses feature the deep 100% pure Dunlopillo latex mattress cores at 18cm they are the introductory mattresses in the Signature Collection delivering a harmony of comfort and support for a revitalising sleep.



Firmrest Plus

- Firm support
- I 8cm 100% pure Dunlopillo latex
- 7 Comfort zones
- Dunlopillo Plus cover with innovative cooling technology



Diamond Plus

- Medium support
- 18cm 100% pure Dunlopillo latex
- 7 Comfort zones
- Dunlopillo Plus cover with innovative cooling technology

Mattress	Mattress border height	Tension	Sizes and weights available					
information			75cm x 200cm	90cm x 190cm	90cm x 200cm	135cm x 190cm	150cm x 200cm	180cm x 200cm
Orchid Orchid Plus	24cm	Firm	✓ 29kg	✓ 30kg	✓ 35kg	✓ 45kg	✓ 57kg	✓ 69kg
Millennium Millennium Plus	24cm	Medium	✓ 26kg	✓ 28kg			✓ 52kg	✓ 62kg
Royal Sovereign Royal Sovereign Plus	21cm	Medium	✓ 23kg	✓ 24kg			✓ 45kg	✓ 54kg
Firmrest Firmrest Plus	l 8cm	Firm	✓ 24kg	✓ 25kg		✓ 37kg	✓ 47kg	✓ 56kg
Diamond Diamond Plus	l 8cm	Medium	✓ 2∣kg	✓ 22kg	✓ 25kg	✓ 33kg	✓ 42kg	✓ 50kg

Mattress weights are rounded up to the next whole kg

Bases

Designed to offer the ultimate comfort experience, your Dunlopillo mattress can be enhanced when paired with a Dunlopillo base. Conceived to work in perfect harmony with all of our Dunlopillo mattresses, your Dunlopillo base plays an important part in maintaining the performance and longevity of your mattress.

With a host of options that include the firm edge pocketed base, a wireless adjustable base, a unique slatted base and a supremely stylish ottoman, your comfort and aesthetic style can be tailored just for you.

The Dunlopillo combination of mattresses and bases generate a multitude of comfort levels ensuring that the perfect sleep environment can be personalised to you and your partner's exacting requirements.

Dunlopillo mattresses can not be used on solid plywood or hardboard top beds or divans.



Ottoman

An ottoman base is an ideal solution if space is limited in your bedroom as it provides generous storage space for linen, towels or clothes.

On the ottoman the base lifts easily with the help of gas rams and hinges.

Ventilation holes have been drilled in the lid of the ottoman to allow air to circulate through the upholstery fabric and the mattress positioned on top.



Adjustable electric

The ultimate in stylish and functional comfort, the Dunlopillo electrically adjustable bed is a fluid harmony of practicality, innovation and design. The sprung birch wood slats individually flex to your body shape, weight and movement providing a firm yet supportive foundation to your Dunlopillo mattress.

The firmness of the system can also be controlled through the use of cleverly designed comfort adjusters positioned in the lumbar region of the system. Moving the adjusters to the outside edge of the system will create a firmer feel, whilst positioning them centrally will create a softer feel.

Individual remote controls allow you and your partner to adjust the back and leg areas to find your perfect comfort position. The wireless remote control even functions as a torch so you do not have to disturb your partner and can be easily stored away when not in use.



Storaway divan

This elegant upholstered Storaway divan provides an abundance of storage space, whilst keeping your bedroom looking sleek and tidy with upholstered valances to hide it all away.





Slatted

The Dunlopillo slatted base incorporates our supremely comfortable sprung birch wood slat system. Driven by our blueprint for comfort, the slat system has been designed to flex to your body weight and movement offering a firmer level of support and comfort compared to the sprung edge base. This system also dramatically increases airflow beneath the mattress, which in turn enhances the natural breathable characteristics of Dunlopillo latex.

The firmness of the system can also be controlled through the use of cleverly designed comfort adjusters positioned in the lumbar region of the system. Moving the adjusters to the outside edge of the system will create a firmer feel, whilst positioning them centrally will create a softer feel.

The slatted base has also been designed to allow for the addition of our solid timber drawer storage options.



Firm edge pocket

Constructed from sustainable timber, the precisely upholstered Dunlopillo firm edge pocket base supports a responsive pocket spring layer that works in perfect harmony with your Dunlopillo mattress. Seated inside a wooden frame the pocket springs soften the comfort of the mattress while providing a firm edge that prevents 'roll off' from the side of the bed.

One piece mattresses are supplied with drop middle firm edge pocket divans to prevent any feeling of a firm ridge in the middle of the bed, while pairs of mattresses, zip and link mattresses for example, are supplied with firm edge all round divan bases, allowing them to be separated to twin beds when required.

Dunlopillo pocket bases have been designed to give you a deeper, softer comfort level while being constructed to allow the addition of solid timber drawer storage options.

Base options	200cm	190cm	200cm	190cm	190cm	200cm	200cm
Adjustable electric	✓		 Image: A second s			1	✓ 1
Ottoman			 Image: A second s		1	1	1
Slatted		1	1		1	1	✓ I
Storaway		1			1	1	1
Firm edge pocket		1	✓		1		1

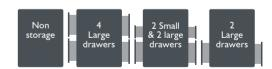
¹ Available as a combination of adjustable in one half and slatted in the other.

See www.dunlopillo.co.uk for full weights

Storage

Adjustable electric, slatted and firm edge pocket bases are available with a choice of three drawer configurations allowing you to add flexible storage to your bedroom.

If you do not require drawers with your base, we also offer a non-storage option. All drawers are assembled from solid hardwood using dovetail joints for strength and glide along smooth operation runners.



If you choose a base with drawers please consider if your room has enough space to open them: bases with drawers will need at least 40cm surrounding space from the side of the bed to enable you to pull the drawers out fully.

,	Width	Length	Internal height	Weight limit	
Large drawers	78.3cm	52.5cm	15cm	25kg	
Small drawers	40.5cm	52.5Cm	15Cm		



Adjustable electric beds

The Dunlopillo fully adjustable electric bed is the ultimate partner in helping you rest, relax and unwind. The intuitive wireless remote control allows you to find your perfect comfort position and the cleverly designed sprung birch wood slats can themselves be adjusted to find the perfect lumbar tension that suits you and your partner's individual needs.

Wireless control

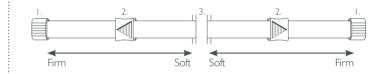
A Dunlopillo wireless remote control enables you and your partner to independently adjust each side of your Dunlopillo bed to ensure you achieve the very best comfort and a restful night's sleep. The controls have six different adjustable actions that allow you to position your head, back and legs in your ideal comfort position.

The wireless remote control even functions as a torch so you do not have to disturb your partner and can be easily stored away when not in use.

- I. Head and foot end raised
- 2. Head and foot end lowered
- 3. Head end raised
- 4. Head end lowered
- 5. Foot end raised
- 6. Foot end lowered
- 7. Torch

Comfort adjuster slats

The firmness of the slat system on the slatted base and adjustable electric bases can be controlled through the use of cleverly designed comfort adjusters positioned in the lumbar region of the system. Moving the adjusters to the outside edge of the system will create a firmer feel, whilst positioning them centrally will create a softer feel. Other comfort levels can be achieved by moving the adjuster between the soft and firm positions.



- I . Slat holders
- 2. Tension adjuster
- 3. Fabric centre belt



Headboards

A headboard can be the focal point of any sleep sanctuary by creating a pleasing and reassuring back drop to your room design. Dunlopillo offer a range of seven stylish headboards to accompany your Dunlopillo bed. All of the designs are available in a choice of premium fabrics ensuring the perfect design union between headboard, mattress and base.





Height I 32cm

Width same as bed

Depth 8cm

Panel height 70cm Width

same as bed

Depth 10cm

Height I32cm

Width same as bed

Depth 10cm

Panel height 70cm Width

same as bed

Depth 8cm

2 Rows of buttons Panel height 70cm Width Height 135cm Width same as bed Depth 8cm

I Row of buttons

same as bed

Depth 8cm



Contemporary

Extra height

2 Rows of buttons

Height I 35cm

Width same as bed

Depth 8cm



Bedfix I Row of buttons Panel height 70cm Width same as bed Depth 8cm



Taylor

Extra Height

Height I32cm

Width same as bed



Bed-fix Panel height 70cm Width same as bed



Buttons Bedfix

Panel height 58cm

Width same as bed

Depth 7cm

Cirrus Bedfix



Rydal

Modern

. . . .

Extra height

2 Rows of buttons

Height 135cm

Width same as bed

Depth 8cm

Extra height

Height 135cm

Width same as bed

Depth 7.5cm

. . . .

Bed-fix

2 Rows of buttons

Panel height 70cm Width

same as bed

Depth 8cm

Panel height 58cm Width same as bed Depth 7cm

Bed-fix

Panel height 70cm Width

same as bed

Depth 7.5cm



Baronial



Extra height Panel height 70cm Width Height I35cm Width same as bed same as bed Depth 7.5cm Depth 7.5cm



Honour

+ + + + +	+ + + + +		
	n n		
Bed-fix	Extra height		
Panel height 70cm Width	Height 135cm		

Width same as bed same as bed Depth 7.5cm Depth 7.5cm



Lindal

Bed-fix Extra height

Panel height 70cm Width Height 135cm same as bed Width same as bed Depth 7.5cm Depth 7.5cm



August with a curved profile



Extra height Panel height 70cm Width Height I 32cm Width same as bed same as bed Depth 7cm Depth 7cm



Loren



Extra height Height I32cm Width same as bed Depth 7cm



Winster



Depth 7cm

Extra Height Height I 32cm Width same as bed Depth 7cm



Hepburn Bedfix Panel height 70cm Width same as bed Depth 7cm



Contour Bedfix Panel height 58cm Width same as bed Depth 7cm



Monroe Bedfix Panel height 70cm Width same as bed Depth 7cm





Curve Bedfix Panel height 58cm Width same as bed Depth 7cm





Fabric

At Dunlopillo we believe the upholstery fabric to be part of the quintessential blueprint for comfort design. Comfort not only encompasses the physical dimension but it transcends the visual dimension as well. Our solution is to provide a choice of premium fabrics that allow you to create a unique environment that can be tailored to your exacting styles and tastes.









Azure 0384



Mineral Grey 3114



Spirit 0374



Fusion 0371

Mist 0382

Miami Sand

3112

Atomic 0373







Angelic Blue 8070



Zen Green

0383

3111

Voltaic

0370



Cherry Blossom 0385

Steel 3113



Dynamic 0372



The fabric colours in this brochure may vary slightly from the actual colours due to limitations in the printing process or screen calibrations.



www.dunlopillo.co.uk